

Cree® PLCC4 1-in-1 SMD LED **CLM2C-GCA/BCA**



PRODUCT DESCRIPTION

SMD LEDs is packaged in the industry standard package. These LEDs have high • Color and Typical Dominant reliability performance and are designed to work under a wide range of environmental conditions.

This high reliability feature makes them ideally suited to be used under Architectural lighting application conditions

These LEDs are suited for channel letter, or • Lead-Free Architectural lighting applications.

FEATURES

- Size (mm):3.2 x 2.8
- Wavelength: Green (520 - 540nm) Blue(460 - 480nm)
- Luminous Intensity (mcd) CLM2C-GCA:(2240 - 9000) CLM2C-BCA: (900 - 3550)
- Moisture Sensitivity Level: 5a
- RoHS Compliant

APPLICATIONS

- Light Strip
- Channel Letter
- Architectural Lighting



ABSOLUTE MAXIMUM RATINGS $(T_A = 25^{\circ}C)$

Items	Symbol	Absolute M	laximum Rating	Unit
		Green	Blue	
Forward Current	$I_{_{\rm F}}$		35	mA
Peak Forward Current Note	$I_{_{FP}}$		100	mA
Reverse Voltage	$V_{_{\mathrm{R}}}$		5	V
Power Dissipation	P_{D}	140		mW
Operation Temperature	T_{opr}	-40 ~ +100		°C
Storage Temperature	T_{stg}	-40 ~ +100		°C
Junction Temperature	T ₁	110		°C
Junction/Ambient	R _{THJA}	450 320		°C/W
Junction/Solder Point	R _{THJS}	220 150		°C/W
Electrostatic Discharge Classification(MIL-STD-883E)	ESD	1000V		

Note: Pulse width ≤ 0.1 msec, duty $\leq 1/10$.

TYPICAL ELECTRICAL & OPTICAL CHARACTERISTICS $(T_A = 25^{\circ}C)$

Characteristics	Color	Symbol	Condition	Unit	Minimum	Typical	Maximum
Forward Voltage	Green/Blue	$V_{_{\rm F}}$	$I_F = 20 \text{ mA}$	V		3.2	4.0
Reverse Current	Green/Blue	I_R	$V_R = 5 V$	μΑ			10
Dominant Wavelength	Green	$\lambda_{_{D}}$	$I_F = 20 \text{ mA}$	nm	520	530	540
	Blue	$\lambda_{_{D}}$	$I_F = 20 \text{ mA}$	nm	460	470	480
Luminous Intensity	Green	I_{V}	$I_F = 20 \text{ mA}$	mcd	2240	5500	
	Blue	I_{V}	$I_F = 20 \text{ mA}$	mcd	900	1600	



INTENSITY BIN LIMIT ($I_F = 20 \text{ mA}$)

Green (CLM2C-GCA)

•	•	
Bin Code	Min. (mcd)	Max. (mcd)
Xb	2240	2800
Ya	2800	3550
Yb	3550	4500
Z0	4500	5600
A0	5600	7100
В0	7100	9000

Blue (CLM2C-BCA)

`	,	
Bin Code	Min. (mcd)	Max. (mcd)
Vb	900	1120
Wa	1120	1400
Wb	1400	1800
Xa	1800	2240
Xb	2240	2800
Ya	2800	3550

Tolerance of measurement of luminous intensity is $\pm 10\%$.

COLOR BIN LIMIT $(I_F = 20 \text{ mA})$

Green (CLM2C-GCA)

Bin Code	Min. (nm)	Max. (nm)
G7	520	525
G8	525	530
G9	530	535
Ga	535	540

Blue (CLM2C-BCA)

Bin Code	Min. (nm)	Max. (nm)
В3	460	465
B4	465	470
B5	470	475
В6	475	480

Tolerance of measurement of dominant wavelength is ± 1 nm.



ORDER CODE TABLE*

Color	Kit Number	Luminous Int	Dominant Wavelength				
		Min.	Max.	Color Bin	Min.(nm)	Color Bin	Max.(nm)
Green	CLM2C-GCA-CXbB07a3	2240	9000	G7	520	Ga	540
Green	CLM2C-GCA-CYaA08a3	2800	7100	G8	525	Ga	540
Green	CLM2C-GCA-CYaA0793	2800	7100	G7	520	G9	535
Green	CLM2C-GCA-CYbB0793	3550	9000	G7	520	G9	535

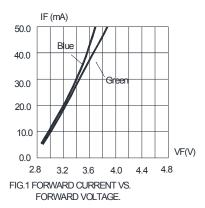
Color	Kit Number	Luminous Intensity (mcd)		Dominant Wavelength			
Coloi	Color Kit Number	Min.	Max.	Color Bin	Min.(nm)	Color Bin	Max.(nm)
Blue	CLM2C-BCA-CVbYa363	900	3550	В3	460	В6	480
Blue	CLM2C-BCA-CWaXb353	1120	2800	В3	460	B5	475
Blue	CLM2C-BCA-CWbYa453	1400	3550	B4	465	B5	475

Notes:

- 1. The above kit numbers represent order codes that include multiple intensity-bin and color-bin codes. Only one intensity-bin code and one color-bin code will be shipped on each bulk. Single intensity-bin code and single color-bin codes will not be orderable.
- 2. Please refer to the "Cree LED Lamp Reliability Test Standards" document for reliability test conditions.
- 3. Please refer to the "Cree LED Lamp Soldering & Handling" document for information about how to use this LED product safely.



GRAPHS



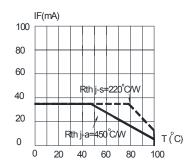


FIG.3 Green MAXIMUM FORWARD DC CURRENT VS AMBIENT TEMPERATURE (Tjmax=110 °C)

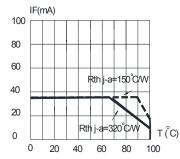


FIG.5 Blue MAXIMUM FORWARD DC CURRENT VS AMBIENT TEMPERATURE (Tjmax=110 $^\circ$ C)

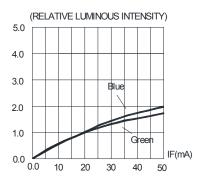


FIG.2 RELATIVE LUMINOUS INTENSITY VS. FORWARD CURRENT

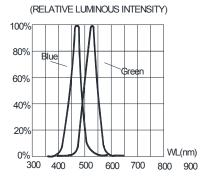
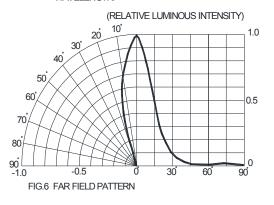


FIG.4 RELATIVE LUMINOUS INTENSITY VS. WAVELENGTH.

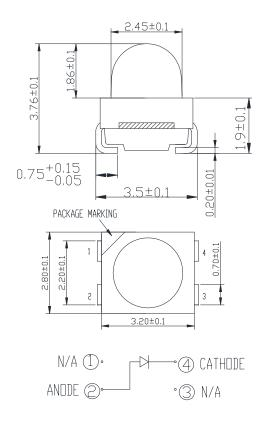


The above data are collected from statistical figures that do not necessarily correspond to the actual parameters of each single LED. Hence, these data will be changed without further notice.



MECHANICAL DIMENSIONS

All dimensions are in mm.



NOTES

RoHS Compliance

The levels of environmentally sensitive, persistent biologically toxic (PBT), persistent organic pollutants (POP), or otherwise restricted materials in this product are below the maximum concentration values (also referred to as the threshold limits) permitted for such substances, or are used in an exempted application, in accordance with EU Directive 2002/95/EC on the restriction of the use of certain hazardous substances in electrical and electronic equipment (RoHS), as amended through April 21, 2006.

Vision Advisory Claim

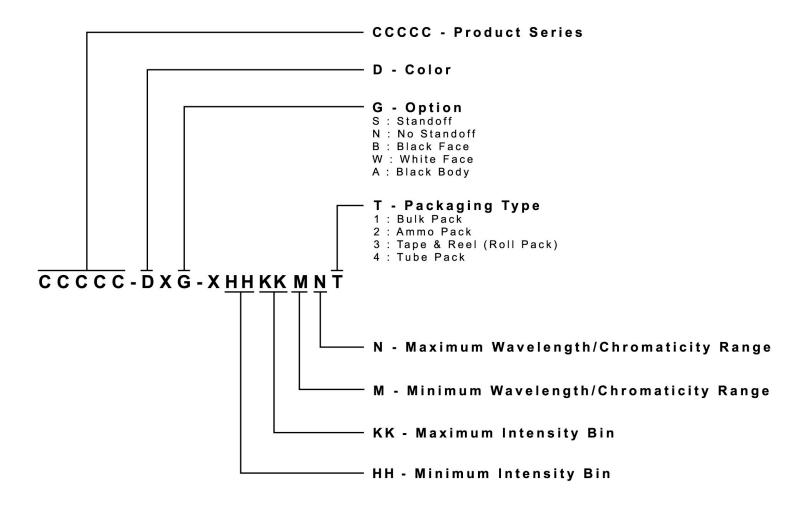
Users should be cautioned not to stare at the light of this LED product. The bright light can damage the eye.



KIT NUMBER SYSTEM

Cree LED lamps are tested and sorted into performance bins. A bin is specified by ranges of color, forward voltage, and brightness. Sorted LEDs are packaged for shipping in various convenient options. Please refer to the "Cree LED Lamp Packaging Standard" document for more information about shipping and packaging options.

Cree LEDs are sold by order codes in combinations of bins called kits. Order codes are configured in the following manner:





PACKAGING

- The boxes are not water resistant and they must be kept away from water and moisture.
- The LEDs are packed in cardboard boxes after packaging in normal or anti-electrostatic bags.
- Cardboard boxes will be used to protect the LEDs from mechanical shocks during transportation.
- The reel pack is applied in SMD LED.
- Max 2300 pcs per reel.

